

ELEPHANTSTRUCTURE


QUALITY, CUSTOMER SERVICE & BEST PRICES!

Free Pricing Estimator Online at: WWW.CARPORT.COM

METAL BUILDING

CALL NOW: (855) 227-7678
Monday - Friday, 8:30 to 7:00 Eastern; Saturday, 10:00 to 3:00; Sunday closed

#32311



OPEN METAL BUILDING WITH REGULAR ROOF

CALL NOW TO ORDER!

An Open Metal Building with Regular Roof Measuring 36' wide by 26' long with a height of 10', this metal building provides more than 936 square feet of protected and secure storage space. It's perfect for storing your farm equipment, car, truck, or All of our structures can be designed and certified to withstand severe weather conditions specific to your area.

GET INSTANT PRICING ONLINE. PRICE MAY VARY BY ZIP CODE

END ORIENTATION..... VERTICAL END COLOR......GREEN GARAGE DOORS0

ACCESS DOORS......0

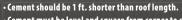
WINDOWS......0

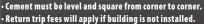
WIDIII	LLIVOIII	IILIGIII	GANAGE DOON	WALK-IN DOOR	WINDOWS
36	26	10,7	0	0	0
SQ FT		936			
CARS		N/A			
ROOF ST	YLE	REGULAR			
ROOF CO	LOR	GREEN			
METAL T	RIM	GRAY			
CERTIFICATION		YES			
FRAMEG	AUGE	14 GAUGE			
WALL ST	YLE	CLOSED			
WALL OR	IENTATION.	VERTICA	AL.		
WALL CO	LOR	GREEN			

36' WIDE x 26' LONG x 10,7' TALL

LAND/CEMENT FOUNDATION MUST BE LEVEL









In order to get the highest quality installation, we ask to have the site prepared and ready to go on the day of installation. There should be no electrical wires less than 15 feet above the peak height and confirm no underground utilities will be impacted by the installation process (must be 4' or more beneath the impacted areas for ground installation). Remember, all of our structures come with free installation and free delivery.

INSTALLATION SURFACES



CONCRETE

WOODEN



DECKING/DOCKS

SCAN TO VIEW ONLINE



AVAILABLE PAINT COLOR CHOICES NOTE: ACTUAL COLORS MAY VARY



END STYLE







..... CLOSED LEAN TO'S, GABLED ENDS



















PRICES VARY ON LOCATION • FREE DELIVERY & FREE INSTALLATION!

